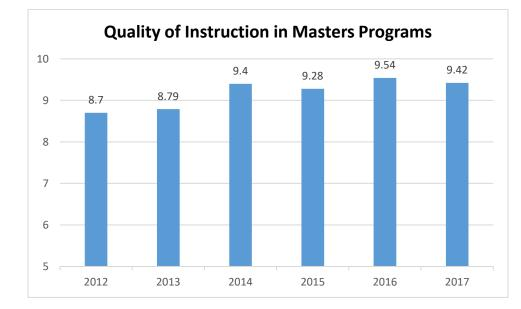
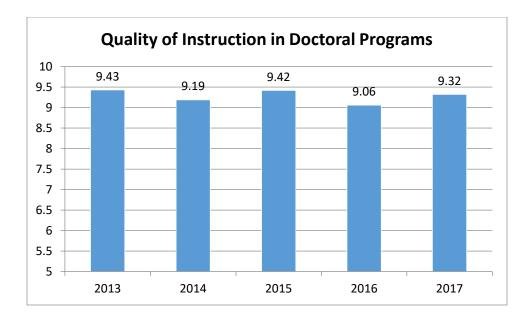
Exhibit 22: Student Satisfaction

This data is compiled from student survey data from 2013 - 2017. It compares the following 6 questions:

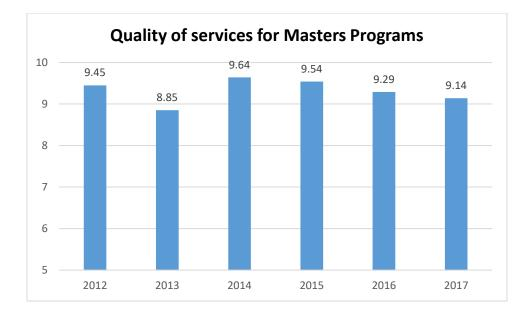
- 1. The quality of the instruction (out of 10)
- 2. The services provided by Student Services (out of 10)
- 3. Did you achieve, or will you have achieved upon completing your studies, the goals you had when you started the course or program? yes/no
- 4. Having completed this course do you now feel you can accomplish the tasks outlined in the stated course objectives? yes/no
- 5. Would you recommend these studies to a friend? yes/no
- 6. All things considered, were you satisfied with your studies with us? yes/no

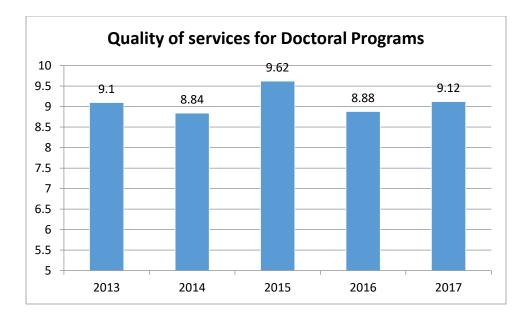


The quality of the instruction (out of 10)



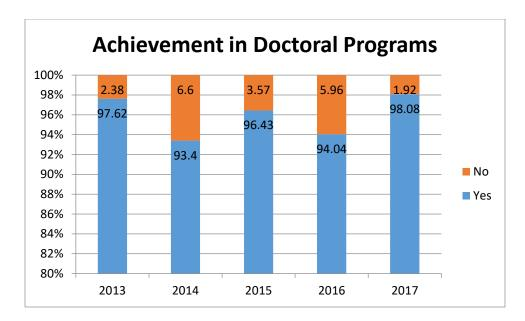
The services provided by Student Services (out of 10)





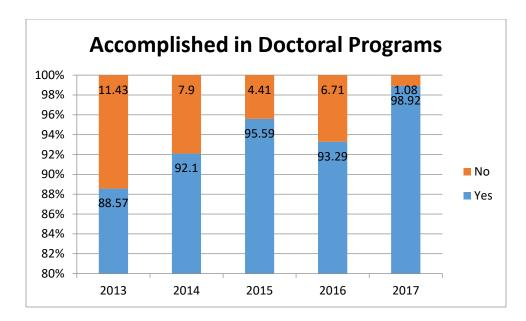
Did you achieve, or will you have achieved upon completing your studies, the goals you had when you started the course or program? - yes/no





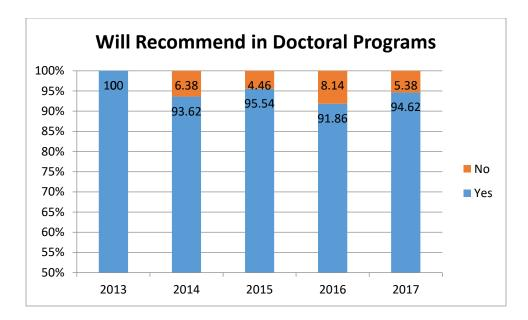
Having completed this course do you now feel you can accomplish the tasks outlined in the stated course objectives? – yes/no





Would you recommend these studies to a friend? - yes/no





All things considered, were you satisfied with your studies with us? - yes/no



